

Women in decision making positions EU27

Number of interviews: 26.856

Fieldwork:

03/09-18/09/2011

Number of interviews:

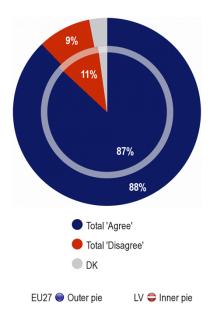
Fieldwork: 03/09-18/09/2011

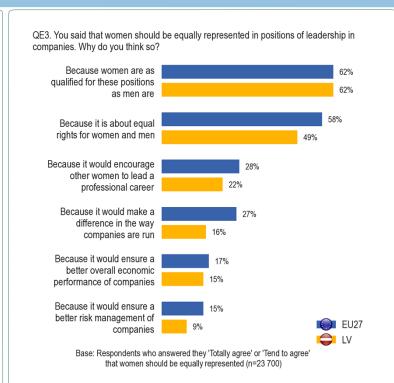
1.014

Methodology: face-to-face

1. Equal representation of women and men in leadership positions in private companies

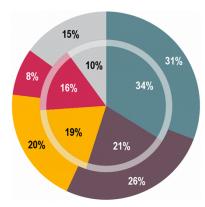
QE2. Do you agree or disagree with the following statement: Given equal competence, women should be equally represented in positions of leadership in companies.





2. Archieving a balanced representation of women and men on company boards (1)

QE4. What is, in your view, the best way to achieve a more balanced representation of men and women on company boards?



Self-regulation by companies setting their own targets

Binding legal measures

Voluntary measures such as non-binding Corporate Governance Codes and Charters

 There is no need to achieve a more balanced representation of men and women on company boards (SPONTANEOUS)

DK

EU27
Outer pie

LV 👄 Inner pie

QE4. What is, in your view, the best way to achieve a more balanced representation of men and women on company boards?

Self-regulation by companies setting their own targets	EU27	LV
TOTAL	31%	34%
Ůφ		
Gender		
Male	33%	32%
Female	29%	36%
Education (End of)		
15-	24%	33%
16-19	33%	30%
20+	34%	40%

Socio-demographic breakdown

34%

Still studying

EUROBAROMETER 76.1 RESULTS FOR LATVIA



1

33%



Women in decision making positions EU27

Number of interviews: 26.856

Number of interviews: 1.014

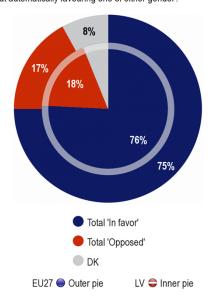
Fieldwork: 03/09-18/09/2011

Fieldwork: 03/09-18/09/2011

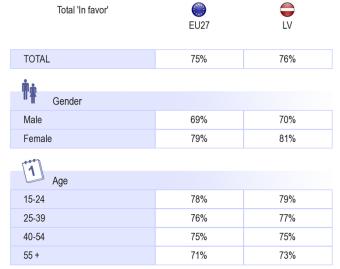
Methodology: face-to-face

2. Archieving a balanced representation of women and men on company boards (2)

QE5. Some European countries (e.g. France, Spain, the Netherlands, Italy, Belgium and Norway) have already taken legal measures to ensure a more balanced representation of men and women on company boards. Are you in favour or opposed to a legislation on this matter under the condition that qualification is taken into account without automatically favouring one of either gender?

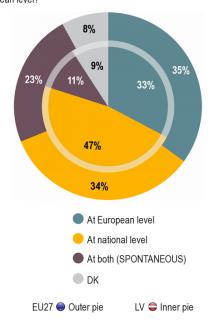


QE5. Some European countries (e.g. France, Spain, the Netherlands, Italy, Belgium and Norway) have already taken legal measures to ensure a more balanced representation of men and women on company boards. Are you in favour or opposed to a legislation on this matter under the condition that qualification is taken into account without automatically favouring one of either gender?



Socio-demographic breakdown

QE9. With regards to measures taken to improve gender balance on boards of publicly listed companies, do you think that decisions should be made by at national level or European level?



QE9. With regards to measures taken to improve gender balance on boards of publicly listed companies, do you think that decisions should be made by at national level or European level?

At European level	EU27	LV
TOTAL	35%	33%
Age		
15-24	41%	45%
25-39	39%	34%
40-54	35%	26%
55 +	32%	27%
*		
Education (End of)		
15-	31%	17%
16-19	35%	29%
20+	39%	35%
Still studying	43%	45%

Socio-demographic breakdown

EUROBAROMETER 76.1 RESULTS FOR LATVIA





Women in decision making positions EU27

Number of interviews: 26.856

Number of interviews: 1.014

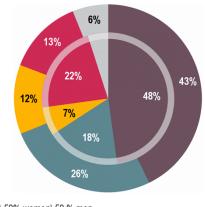
Fieldwork: 03/09-18/09/2011

Fieldwork: 03/09-18/09/2011

Methodology: face-to-face

3. Legislation providing a more balanced representation of women and men on company boards (1)

QE6. In the case of legislation providing a more balanced representation of men and women on boards of publicly listed companies, what would in your view be a realistic target?



● 50% women\ 50 % men

40% women\ 60% men

● 30% women\ 70% men

None, you are not in favour of quotas (SPONTANEOUS)

DK

EU27
Outer pie

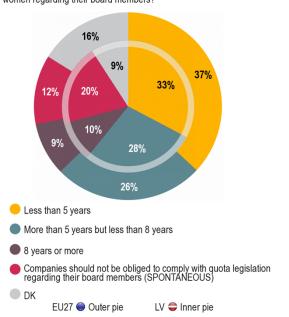
LV 👄 Inner pie

QE6. In the case of legislation providing a more balanced representation of men and women on boards of publicly listed companies, what would in your view be a realistic target?

50% women\ 50 % men	EU27	LV
TOTAL	43%	48%
İ İİ Gender		
Male	36%	38%
Female	49%	57%
Age		
15-24	46%	52%
25-39	43%	52%
40-54	43%	46%
55 +	42%	43%

Socio-demographic breakdown

QE7. And in that case, how long do you think should publicly listed companies be granted to comply with legislation providing for a more balanced representation of men and women regarding their board members?



QE7. And in that case, how long do you think should publicly listed companies be granted to comply with legislation providing for a more balanced representation of men and women regarding their board members?

Less than 5 years	EU27	LV	
TOTAL	37%	33%	
Gender			
Male	33%	31%	
Female	41%	34%	
Respondent occupation scale			
Self-employed	35%	28%	
Managers	32%	37%	
Other white collars	41%	27%	
Manual workers	39%	27%	
House persons	40%	43%	
Unemployed	39%	35%	
Retired	35%	32%	
Students	36%	38%	

Socio-demographic breakdown

EUROBAROMETER 76.1 RESULTS FOR LATVIA



Women in decision making positions

EU27

Number of interviews:

26.856

Number of interviews: 1.014

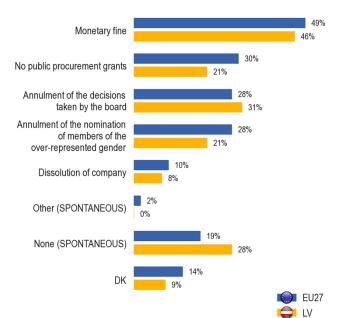
Fieldwork: 03/09-18/09/2011

Fieldwork: 03/09-18/09/2011

Methodology: face-to-face

3. Legislation providing a more balanced representation of women and men on company boards (2)

QE8T. And in your opinion, what would be the most effective sanction in case publicly listed companies do not comply with such legislation? And then?

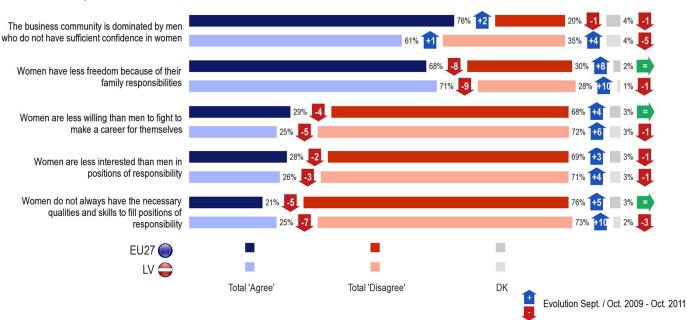


QE8T. And in your opinion, what would be the most effective sanction in case publicly listed companies do not comply with such legislation? And then?

Monetary fine	EU27	LV	
TOTAL	49%	46%	
✓			
Education (End of)			
15-	47%	53%	
16-19	50%	44%	
20+	47%	42%	
Still studying	56%	59%	
Respondent occupation scal			
Self-employed	47%	43%	
Managers	46%	44%	
Other white collars	51%	42%	
Manual workers	52%	45%	
House persons	50%	49%	
Unemployed	49%	43%	
Retired	44%	40%	
Students	56%	59%	
Socio-demographic breakdown			

4. General associations with gender equality issues

QE1. At the present time, in the EU, women are less likely than men to hold positions of responsibility. Please tell me whether you agree or disagree with each of the following statements on this subject.



EUROBAROMETER 76.1 RESULTS FOR LATVIA

