

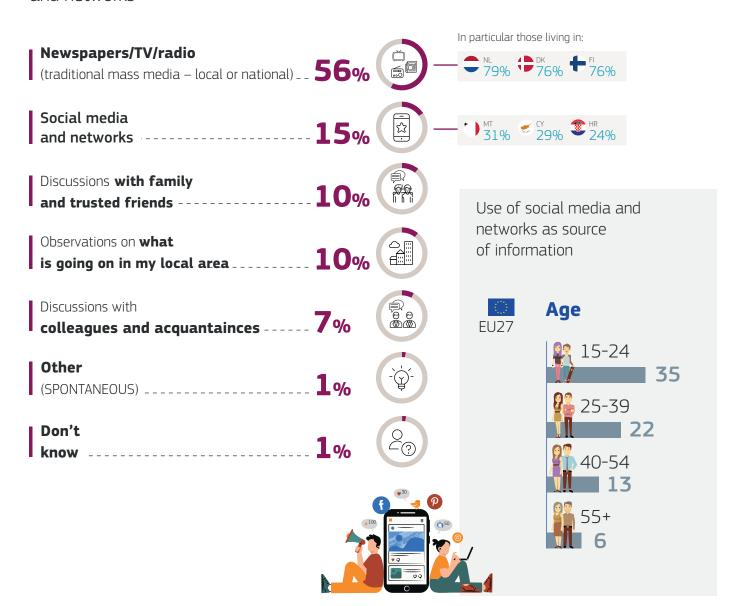


Special Eurobarometer 519

Integration of immigrants in the European Union

Sources of information on immigration and integration related matters

More than half of Europeans (**56%**) predominantly obtain their information on traditional mass media, followed by **15%** of the population using social media and networks

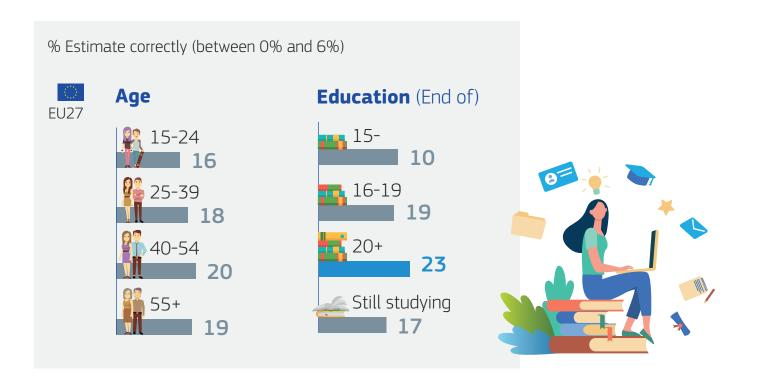




Knowledge of the share of immigrants in the EU population

In the EU, on average...

... close to **one in five** (19%) correctly guess the range (between 0% and 6%) of the proportion ... close to **seven** of immigrants in their countries in ten (68%) **EUROSTAT DATA** overestimate Share of immigrants population the realshare in the EU: 5% of immigrants in the population Don't know (13%)



Special Eurobarometer 519

Integration of immigrants in the European Union

Estimations vs real share of non EU immigrant population at country level



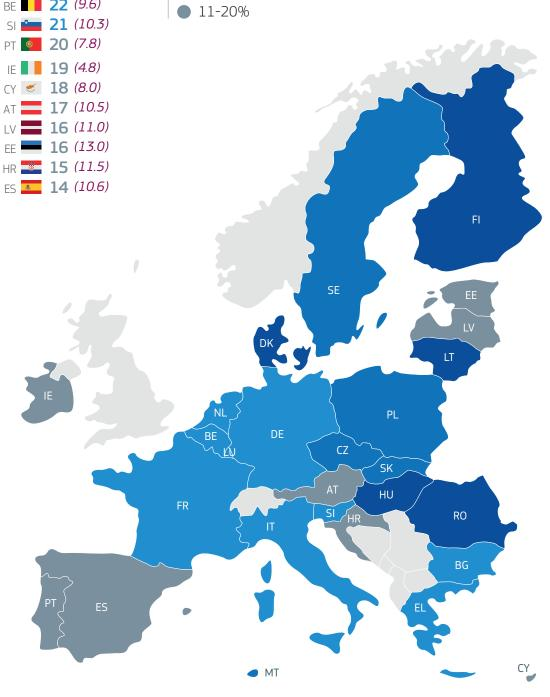
BG 30 (1.7) EL 29 (9.3)

ı⊤ **25** (7.4)

29 (9.8)

25 (10.3) LT **46** (4.5) RO 44 (2.3) **24** (13.2) HU **44** (2.6) FR 23 (9.5) BE **22** (9.6) DK 43 (8.0) FI **41** (4.8) SI == 21 (10.3) SK 40 (0.7) PT **20** (7.8) SE 40 (14.1) IF 19 (4.8) CY **18** (8.0) cz **35** (3.1) PL **32** (1.4) **17** (10.5) MT * 31 (12.5) **16** (11.0) % of respondents who estimate correctly the real share of non-EU immigrants population

- **41-50%**
- **31-40%**
- 21-30%



^{*}Source Eurostat data: http://appsso.eurostat.ec.europa.eu/nui/show.do?dataset=migr_eipre&lang=en
In this survey immigrants are defined as people born outside the European Union, who have moved away from their country of birth and are at the moment staying legally in the country



Personal experiences and interactions with immigrants

The large majority of Europeans feel comfortable in having social relations with immigrants as...

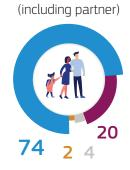
% Total 'Comfortable'
 % Total 'Uncomfortable'
 Refusal
 Don't know











Family member





Four in ten Europeans interact weekly with immigrants

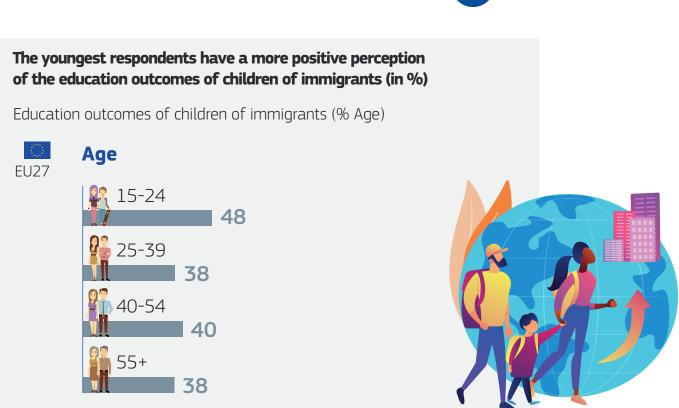
40% Total 'Weekly'
18% At least once a month
9% At least once a year
1% Less often or never



Perception of the situation of legal immigrants in the EU

Around one in three Europeans consider that the **immigrants' situation improved over the last ten years** in the following aspects (in % 'Has improved')







The factors contributing to the successful integration of immigrants

Europeans consider being able to speak country language (85%) and contributing to welfare system (78%) as the top two factors for the successful integration of immigrants (in % 'Total important')



Most important factors for the successful integration of immigrants (in %)

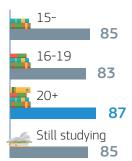
Being able to speak country's language

Being able to speak at least one of the official languages of the country

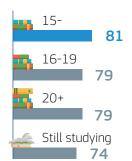
Contributing to the welfare system by paying taxes

Being commited to the way of life in the country by accepting the values and norms of the society

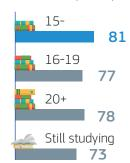
Education (End of)



Education (End of)



Education (End of)

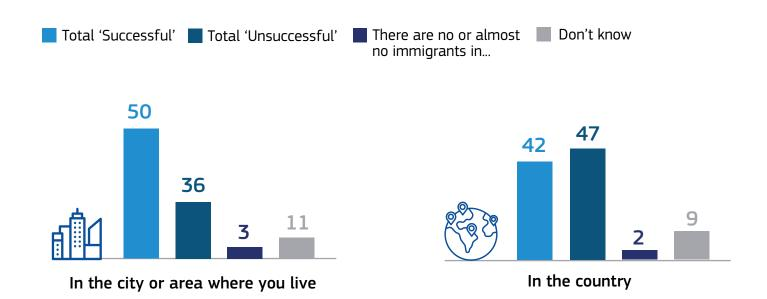


In this survey immigrants are defined as people born outside the European Union, who have moved away from their country of birth and are at the moment staying legally in the country




Europeans' perception of the successful integration of immigrants

Half of Europeans agree that integration of immigrants is successful in their city or local area, while slightly less (42%) think the same about integration in their country



How successful is integration of immigrants living...

(% Total 'Successful')





The role of various actors in the process of integration of immigrants

More than eight in ten Europeans think that the immigrants themselves play an important role in the process of integration (in % "Total important")



83%
The immigrants themselves



79% Education Institutions (e.g. pre-school, schools, universities)



76% Employers



76% The national government





73% National citizens



67%The EU institutions



67% The media



64% Civil society actors (e.g. NGOs, trade unions, religious and cultural institutions)

Urban-rural divide on the role played by political and governmental authorities

Subjective urbanisation









Large town















The role of government and society in the integration process

Seven in ten Europeans view integration as a two-way process where both host society and immigrants are responsible for successful integration.

Integration is a two-way processwhere immigrants and society are both responsible

18%
Immigrants themselves are mostly responsible

70%

--- 2%

Don't know

National society is mostly responsible

The majority of Europeans consider the issue of integration as a high priority, but not among the top priority of their national government



- _ 15% top priority
- _ 53% high priority
- _ 27% low priority
- ___ **5%** don't know

More than four in ten Europeans declare that this issue should be placed as it is in the national government policy agenda



- __ **35**% higher
- _ 43% about the same
- _ 17% lower
- ___ **5%** don't know



Younger respondents tend to consider integration as high governmental priority and as an issue to prioritise in the national political agenda

Age

15-24

25-39

40-54

55+

High priority, but not among the top issues of concern for the government













Higher than currently is the case









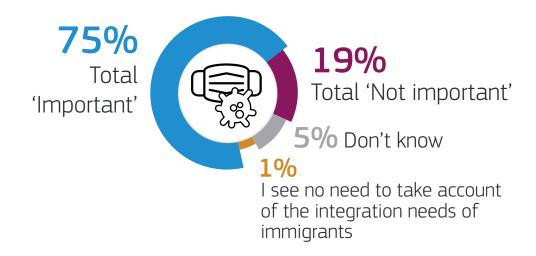






Impact of COVID-19 on the process of integration of immigrants

Three quarters of Europeans consider important to take into account integrations needs in the measures to fight the effects of the COVID-19 pandemic



Taking into account integration needs in the COVID-19 measures



Subjective urbanisation

